

TYPE APPROVAL CERTIFICATE

Certificate no.: TAS00003NW Revision No: 1

This is to certify:

that the Structural Connecting Elements

with type designation(s) HILTI S-BT HL FASTENING SYSTEM SCREW-IN THREADED STUDS

issued to Hilti AG Schaan, Liechtenstein

is found to comply with

IMO Resolution MSC.307(88) International code for application of fire test procedures, 2010 (2010 FTP Code) EN 1993-1-4:2006 Eurocode 3: Design of steel structures – Part 1-4: General rules – Supplementary rules for stainless steels

EN 1993-1-9:2005 Eurocode 3: Design of steel structures – Part 1-9: Fatigue

ISO/TR 14345:2012 Fatigue – Fatigue testing of welded components – Guidance

ISO 16701:2015 Corrosion of metals and alloys – Corrosion in artificial atmosphere – Accelerated corrosion test involving exposure under controlled conditions of humidity cycling and intermittent spraying of a salt solution

ISO 9227:2017 Corrosion tests in artificial atmospheres – Salt spray tests

IEC 62561-1:2023 Lightning protection system components (LPSC) – Part 1: Requirements for connection components

IEC 60947-7-1:2009 Low-voltage switchgear and controlgear – Part 7-1: Ancillary equipment – Terminal blocks for copper conductors

IEC 60947-7-2:2009 Low-voltage switchgear and controlgear – Part 7-2: Ancillary equipment – Protective conductor terminal blocks for copper conductors

EAD 333037-00-0602:2020 Threaded studs for connection of materials to structural steel and aluminium members

Application:

Refer to APPLICATION/LIMITATION in the certificate.

Product(s) approved by this certificate is/are accepted for installation on all vessels classed by DNV.

Issued at **Hamburg** on **2025-01-29** This Certificate is valid until **2028-04-17**. DNV local unit: **Augsburg**

for DNV

Approval Engineer: Thilo Pabst

This Certificate is subject to terms and conditions overleaf. Any significant change in design or construction may render this Certificate invalid. The validity date relates to the Type Approval Certificate and not to the approval of equipment/systems installed.

LEGAL DISCLAIMER: Unless otherwise stated in the applicable contract with the holder of this document, or following from mandatory law, the liability of DNV AS, its parent companies and their subsidiaries as well as their officers, directors and employees ("DNV") arising from or in connection with the services rendered for the purpose of the issuance of this document or reliance thereon, whether in contract or in tort (including negligence), shall be limited to direct losses and under any circumstance be limited to USD 300 000.



Job ID: Certificate no.: Revision No:

262.1-038919-2 TAS00003NW 1

PRODUCT DESCRIPTION

The S-BT HL fasteners are threaded studs manufactured from hardened carbon steel and austenitic-ferritic stainless steel 1.4462 acc. DIN-EN 10088-1 (AISI 316 SS equivalent). The S-BT HL threaded studs are fasteners with male threads (metric or inch) for attachment on one end and a threaded tip on the other end. All studs are supplied with a sealing washer. They will be screwed in a pre-drilled hole. The screw is tapping its own internal mating threads when installed into steel or aluminium material. For drilling the hole into the base material, a special stepped drill bit is needed to ensure an accurately defined hole in terms of borehole depth and diameter.

The metallic sealing washer with a sealing ring made of chloroprene rubber CR offers weather resistant fastenings against moisture or condensation. The washer seals the hole to prevent moisture from dripping into the fastener threads and prevents the base material from corrosion.

Abbreviation description:

MR:	Multipurpose, stainless steel	SN:	washer type: Stainless steel Neoprene
MF:	Multipurpose, carbon steel – duplex coated	AN:	washer type: Aluminium Neoprene
GR:	Grating, stainless steel	HL:	High Load
GF:	Grating, carbon steel – duplex coated	HC:	High Current
ER:	Electrical connection, stainless steel		
EF:	Electrical connection, carbon steel – duplex coated		
MT:	Mechanical Trade		

Scope / Technical data:

Designation	Item Description	Application
S-BT-GR M8/7 SN 6 HL	Stainless steel threaded stud M8 with sealing washer	Grating
S-BT-GR M8/7 SN 6 HL AL	Stainless steel threaded stud M8 with sealing washer, for base material aluminium	Grating
S-BT-MR M8/7 SN 6 HL	Stainless steel threaded stud M8 with sealing washer	Multipurpose
S-BT-MR M8/15 SN 6 HL	Stainless steel threaded stud M8 with sealing washer	Multipurpose
S-BT-MR M10/15 SN 6 HL	Stainless steel threaded stud M10 with sealing washer	Multipurpose
S-BT-MR W10/15 SN 6 HL	Stainless steel threaded stud W10 with sealing washer	Multipurpose
S-BT-MR M8/7 SN 6 HL AL	Stainless steel threaded stud M8 with sealing washer, for base material aluminium	Multipurpose
S-BT-MR M8/15 SN 6 HL AL	Stainless steel threaded stud M8 with sealing washer, for base material aluminium	Multipurpose
S-BT-MR M10/15 SN 6 HL AL	Stainless steel threaded stud M10 with sealing washer, for base material aluminium	Multipurpose
S-BT-MR W10/15 SN 6 HL AL	Stainless steel threaded stud M10 with sealing washer, for base material aluminium	Multipurpose
S-BT-GF M8/7 AN 6 HL	Carbon steel threaded stud M8 with sealing washer	Grating
S-BT-MF M8/7 AN 6 HL	Carbon steel threaded stud M8 with sealing washer	Multipurpose
S-BT-MF M8/15 AN 6 HL	Carbon steel threaded stud M8 with sealing washer	Multipurpose
S-BT-MF M10/15 AN 6 HL	Carbon steel threaded stud M10 with sealing washer	Multipurpose
S-BT-MF W10/15 AN 6 HL	Carbon steel threaded stud W10 with sealing washer	Multipurpose
S-BT-MF MT M10/15 AN 6 HL	Carbon steel threaded stud M10 with sealing washer	Multipurpose
S-BT-MF MT W10/15 AN 6 HL	Carbon steel threaded stud W10 with sealing washer	Multipurpose



Job ID: Certificate no.: Revision No: 262.1-038919-2 TAS00003NW 1

Designation	Item Description	Application
S-BT-ER M8/15 SN 6 HL	Stainless steel threaded stud M8 with sealing washer and grounding equipment kit	Electrical Connection
S-BT-ER M10/15 SN 6 HL	Stainless steel threaded stud M10 with sealing washer and grounding equipment kit	Electrical Connection
S-BT-ER W10/15 SN 6 HL	Stainless steel threaded stud W10 with sealing washer and grounding equipment kit	Electrical Connection
S-BT-EF M8/15 AN 6 HL	Carbon steel threaded stud M8 with sealing washer and grounding equipment kit	Electrical Connection
S-BT-EF M10/15 AN 6 HL	Carbon steel threaded stud M10 with sealing washer and grounding equipment kit	Electrical Connection
S-BT-EF W10/15 AN 6 HL	Carbon steel threaded stud W10 with sealing washer and grounding equipment kit	Electrical Connection
S-BT-ER M10 HC 120 HL	Stainless steel threaded stud M10 suitable for High Current with sealing washer and grounding equipment kit including conductivity disc for higher contact surface.	Electrical Connection (High Current)
S-BT-ER W10 HC 4/0 HL	Stainless steel threaded stud W10 suitable for High Current with sealing washer and grounding equipment kit including conductivity disc for higher contact surface.	Electrical Connection (High Current)
S-BT-EF M10 HC 120 HL	Carbon steel threaded stud M10 suitable for High Current with sealing washer and grounding equipment kit including conductivity disc for higher contact surface.	Electrical Connection (High Current)
S-BT-EF W10 HC 4/0 HL	Carbon steel threaded stud W10 suitable for High Current with sealing washer and grounding equipment kit including conductivity disc for higher contact surface.	Electrical Connection (High Current)

Material specification S-BT HL fasteners:

Material specification Shank:

Metric or inch thread with a HEX head 6.35 (1/4") for M10 / W10 and HEX 5.3 (0.21") for M8		
Tapping screw thread		
S-BT stainless steel:	Stainless steel S31803 (1.4462) acc. EN 10088-1:2014 (AISI 316 SS equivalent), zinc-coated	
S-BT carbon steel:	Carbon steel 1038, duplex-coating ZN-alloy & top coat	
	Metric or inch thread with Tapping screw thread S-BT stainless steel:	

Material specification washer:

S-BT stainless steel:	Stainless steel S31635 (1.4404) sealing washer Ø 12mm (0.47") with a sealing ring.
S-BT carbon steel:	Aluminium sealing washer Ø 10mm (0.39") or Ø 12mm (0.47") with a sealing ring.
Sealing ring:	Chloroprene rubber CR 3.1107, black

Material specification disc:

Conductivity disc:	Ø 32 mm (1.260")
	from copper alloy CuSn8 (tin-coated) with FKM sealing.
	Applicable for studs with annex HC - High Current.

TOOLS AND COMPONENTS OF S-BT FASTENING SYSTEM

Designation	Description	Application
SBT 6-22	Drilling and setting tool	Drilling, setting, nut fastening
TS-BT 5.3-65 S; TS-BT 5.3-95 S	Stepped drill bit	Drilling in steel
TS-BT 5.5-74 AL	Stepped drill bit	Drilling in aluminium
TS-BT 5.3 HC 95	Coating removal drill bit	Removal of the coating from the base material
TS-BT 31-95 PFP	Coating removal drill bit	Drilling in steel base material and removal of the PFP-coating from the base material
S-CG BT HC	Check gauge	Verification of the stud standoff
S-IC BT	Inspection card	Verification of the stud standoff
S-SH BT M8	Stud holder	for S-BT studs M8
S-SH BT M10/W10	Stud holder	for S-BT studs M10 and W10



Job ID: 262.1-038919-2 Certificate no.: TAS00003NW Revision No: 1

APPLICATION/LIMITATION

The HILTI S-BT HL Fastening System is type approved for fastening to base metals of carbon steel and aluminium on board ships and other structures classed by DNV.

The installation of the fasteners may be carried out in areas where drilling for bolting is permissible.

The base material is limited to steel grade with a maximum ultimate tensile strength $R_m / f_u = 760$ MPa (110 ksi). The minimum ultimate tensile strength of steel is $R_m / f_u \ge 360$ MPa (52 ksi). The minimum ultimate tensile strength of aluminium is $R_m / f_u \ge 270$ MPa (39 ksi).

Fasteners are not being installed closer than 6 mm (0.236") from the edge of a flange or cutout and closer than 18 mm (0.709") between fasteners.

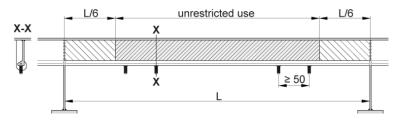
Application Examples:

- Gratings to steel and aluminium
- Cable, conduit and tubing connectors to steel and aluminium
- Trays, channels and struts to steel and aluminium for cable, conduit and tubing runs
- Instrumentation, junction boxes, lighting
- Pipe hangers
- Signage
- Door frames
- Mounting cabinets, securing furniture, utensils, etc.
- Grounding and bonding equipment (e.g. for equipment, pipe flanges, storage tanks, junction boxes etc.)

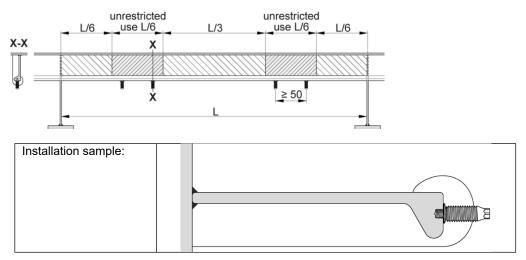
• Connection at stiffeners:

The use of S-BT fasteners in bulb stiffeners is possible considering the following conditions are observed: - Distance between fasteners \ge 50 mm

- For uses in accommodation areas:
- No limitations of S-BT uses on bulkhead stiffeners.
- No further design check of the bulbs on accommodation deck is required, if S-BT is not used closer to stiffener end connection than L/6, where L is the length between stiffener end connection.



For uses on strength decks: No further design check of the bulbs to consider the presence of the S-BT fastener is required, provided the S-BT fasteners are located in the unrestricted areas as shown below, where L is the length between stiffener end connections.



The S-BT fasteners may also be used in the restricted areas based on a case-by-case static investigation.



Job ID: 262.1-038919-2 Certificate no.: TAS00003NW Revision No: 1

FATIGUE DESIGN to CARBON STEEL BASE MATERIAL

The S-BT fasteners are type approved to be used on structural members made from carbon steel that require fatigue verification. Fatigue verification of structural members in ship structures has to be made in compliance with DNVGL RP-C203.

For fatigue verification, the fatigue S-N curve "S-BT HL", as described in the "Hilti S-BT HL screw-in threaded studs-Specification binder ", shall be used. This curve applies for base material thickness >=3 mm, edge distance >= 15 mm. This is applicable for structural steel grades with nominal yield strength ranging from 235 MPa to 355 MPa. Other constructions which require fatigue verification are to be made in compliance with Eurocode 3 (EN 1993-1-9: Eurocode 3: Design of Steel structures – Part 1.9 (Fatigue). For Fatigue verification of normal stresses the detail category 100 (m=5) acc. to EN 1993-1-9 applies.

Description of constructional detail:

Hilti threaded studs S-BT-MR HL, S-BT-MF HL, S-BT-MF MT HL, S-BT-GR HL and S-BT-GF HL with pre-drilled hole in structural steel base material.

Requirement / Limitation

The nominal stress range [N/mm²] is to be calculated by the gross cross-section fulfilling the requirements of the nominal stress approach.

Plate thickness:	t ≥ 3	[mm]
Minimum edge distance:	15	[mm]

Structural steel grades: S235 up to S355 grades acc. to EN 10025-2, EN 10025-3 and EN 10225.

The S-BT HL-fasteners are not approved for:

- For attachment of structural fire protection insulation
- On bulkheads and decks with a thickness less than 6 mm (0.24"), if through penetration of the base material is not accepted. If through penetration is accepted, the base material thickness can be reduced to minimum 3 mm (load reductions according to "Hilti S-BT HL screw-in threaded studs – Product data sheet)
- On the shell plating, sea chests and collision bulkheads, tanks and pressure vessels.

The selection of the Hilti S-BT HL Fastening System for the corresponding application and the proper assembly are to be in accordance with the instructions of the manufacturer.

TYPE APPROVAL DOCUMENTATION

TESTS CARRIED OUT

Documentation of tests forming the basis for this type approval are referenced in:

- DNV GL Ref.-No. 262.1-023658, 15-073637, 15-067232, 15-056411, 12-004312, 11-069328; 262.1-038919



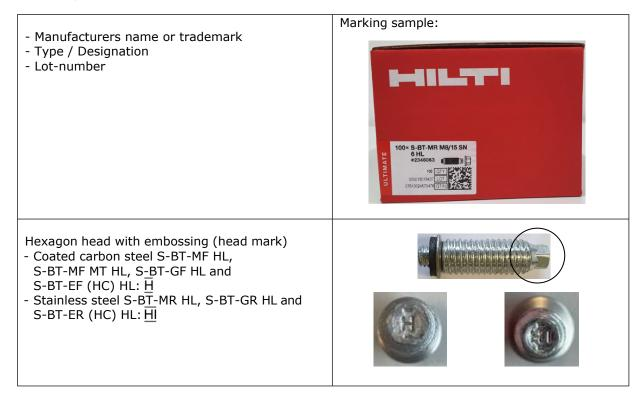
 Job ID:
 262.1-038919-2

 Certificate no.:
 TAS00003NW

 Revision No:
 1

MARKING OF PRODUCT

For traceability, the products are to be marked as follows:



PERIODICAL ASSESSMENT

For retention of the Type Approval, a DNV Surveyor shall perform periodical assessment to verify that the conditions for the Type Approval are complied with. Refer to the Class Programme DNV-CP-0338, Sec.4. To check the validity of this certificate, please look it up in https://approvalfinder.dnv.com End of Certificate